

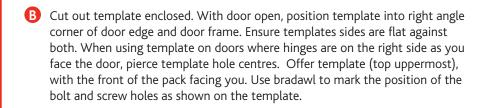
## 740-52 Door Hinge Bolts Fitting Instructions

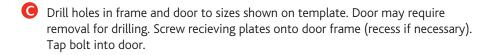
## **Installing Door Hinge Bolts**


To fit a Door Hinge Bolt you will require the following tools:

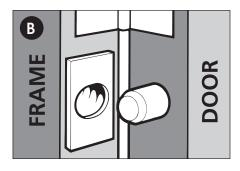
- Tape Measure
- Bradawl
- Drill
- 9.5mm & 22mm drill bits
- Screwdriver
- Pencil











Fitting template enclosed.

## **Additional Information**

**Maintenance** - Use a moist cloth only to clean all types of finish, household abrasives or solvents may affect the surface finish.

## **Template**

